#### The Human Body

To name, identify and label the parts of the human body.





Cut out the parts of the body and glue them in the right order on the sheet of paper. Then, cut out the labels and match them to the body parts on your completed human.



Science | Animals Including Humans | The Human Body | Lesson 4













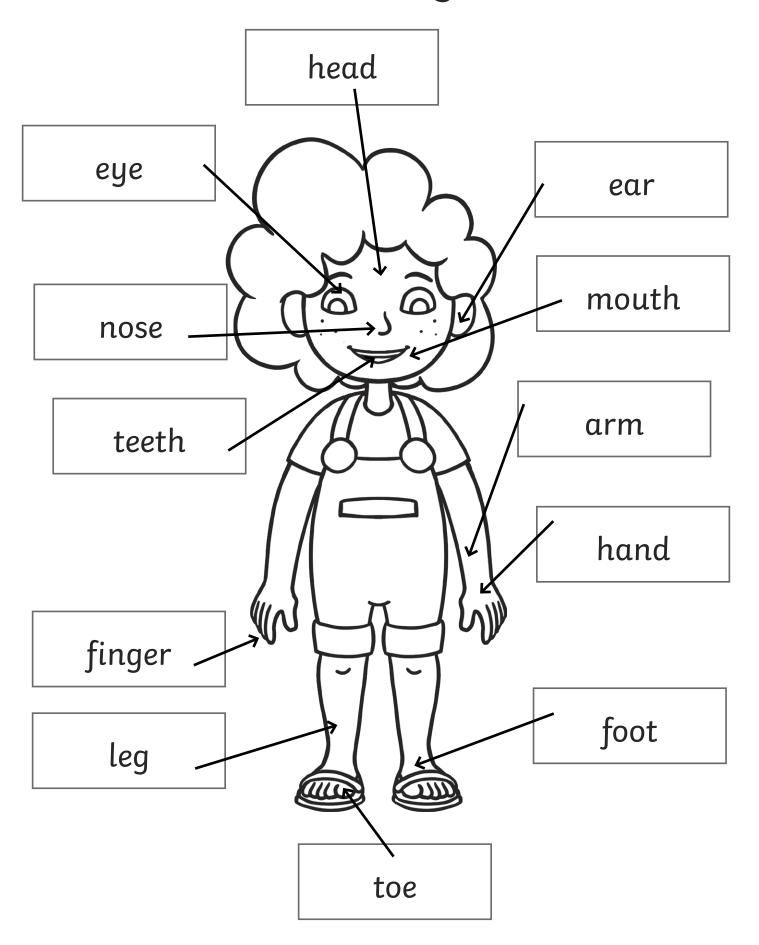






head	arm
leg	hand
teeth	mouth
nose	ear
foot	eye
finger	toe

# The Human Body Answers








## The Human Body

To name, identify and label the parts of the human body.



Look at the labels of the body parts. Can you add these body parts to the outline below?

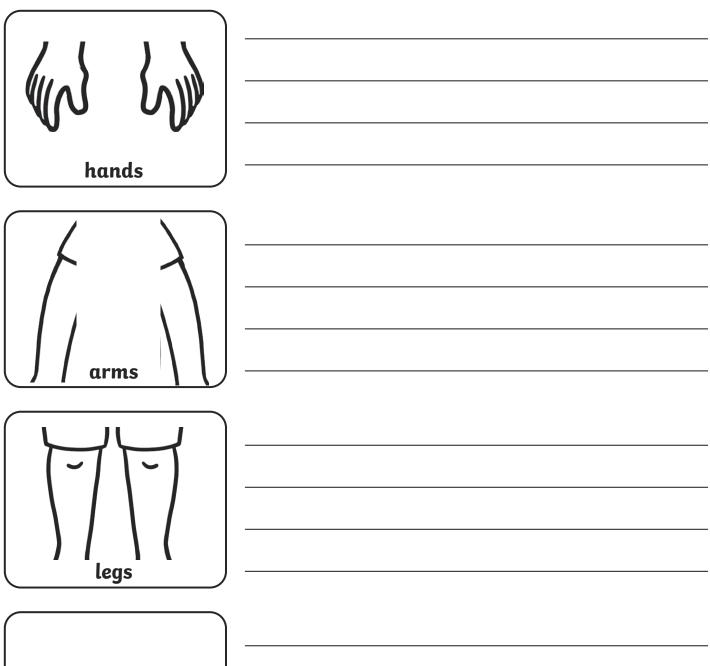


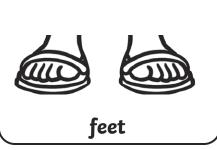


Cut out the labels and add them to your completed human

head	arm
leg	mouth
teeth	hand
nose	ear
foot	eye
finger	toe
face	knee
elbow	neck
hair	chest
ankle	wrist
stomach	shoulder

Write a sentence to explain what we use these body parts for.






## The Human Body

To name, identify and label the parts of the human body.



Draw the body parts and label them on the outline below.

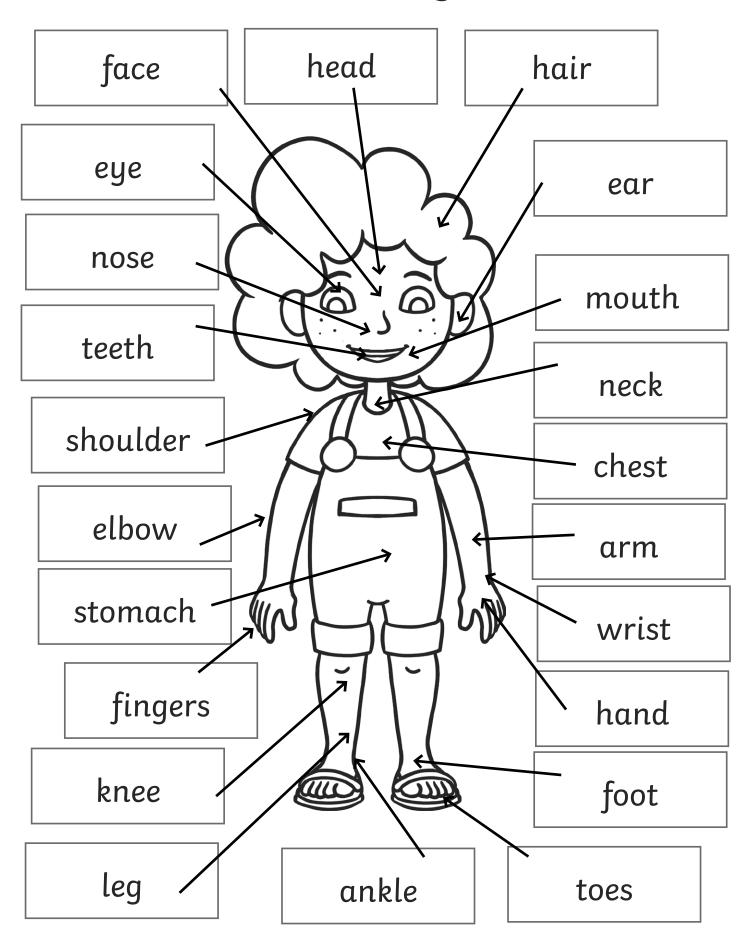
Write a sentence to explain what job five of the body parts do.



`	
`	



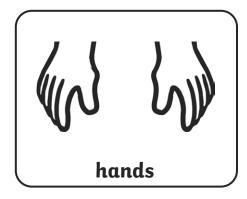
### The Human Body Answers



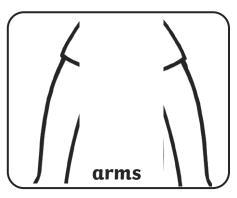


### The Human Body Answers

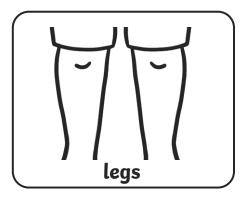
Write a sentence to explain what we use these body parts for.



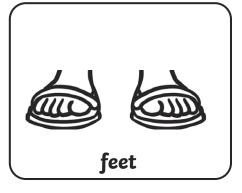
Your hands hold things.



Your arms let you reach out for things.



Legs let you walk run and jump.



Your feet keep you balanced/stop you falling over.